KLETON

ION Save on Material Handling & Warehouse Products!

STACK & HANG BINS

- Designed to hang from bin racks, panels, rails and carts
- Bins reduce and control inventories, shorten assembly times and minimize parts handling
- Reinforced ribs, on both sides, prevent bins from spreading under loads
- Unaffected by weak acids and alkalis

							The Address	and it seems in
Model No. Outside Dim. Cap. Pr					PROMO			
Blue	Red	W"	x	D"	X	H"	lbs.	PRICE
CF820	CF822	4 1/8	x	5 3/8	х	3	10	0.99
CF825	CF827	4 1/8	x	7 3/8	х	3	10	1.50
CF830	CF832	5 1/2	х	10 7/8	x	5	30	3.40
CF835	CF837	11	x	10 7/8	х	5	50	3.95
CF840	CF842	8 1/4	x	10 3/4	х	7	50	4.85
CF845	CF847	8 1/4	х	14 3/4	x	7	60	6.80
CF850	CF852	16 1/2	x	14 3/4	X	7	75	11.95

ROLLING LADDERS W/HANDRAILS

- · Rolls easily to position and locks firmly to floor
- Non-clogging slip-resistant steel steps
- Spring-loaded front casters
- · Capacity: 300 lbs.
- Durable Kleton blue enamel finish

Certified as per ANSI standard A14.7



Model No.	No. of Steps	Top Step Height"	Base Dim. W" x D"	PROMO PRICE
MA614	4	37	30 x 36	349.00
MA616	5	46	30 x 46	369.00
MA617	6	55	30 x 51	389.00





- Durable, dependable transport solution that is easy to manoeuvre
- Easily adjustable at 1" increments
 - One year limited warranty





Model 💹	Dimer	nsions	Capacity	PROMO
No.	W" x D)" x H"	lbs.*	PRICE
2 SHELVES				
MK781	30 x 1	8 x 39	600	155.00
MK782	36 x 1	8 x 39	600	160.00
MK783	48 x 1	8 x 39	600	169.00
MK784	60 x 1	8 x 39	600	209.00
3 SHELVES				
MJ539	30 x 1	8 x 39	600	179.00
MJ540	36 x 1	8 x 39	600	189.00
MJ541	48 x 1	8 x 39	600	199.00
MJ542	60 x 1	8 x 39	600	229.00

^{*}Evenly distributed

CONVERTIBLE HAND TRUCK

- Hand Truck Height: 62"
- Platform Truck: 56" L x 20" W
 - Weight: 42 lbs.
- Converts easily from a 2-wheel hand truck to a 4-wheel platform truck
 - Handle Type: Continuous
 - Frame Material: Aluminum
 - Nose Plate: 18" W x 7 1/2" D
 - Wheel Material: Pneumatic
 - Wheel Size: 10" H x 2" W • Hand Truck Capacity: 550 lbs.
 - Traile Truck Capacity: 550 lbs
 - Platform Truck Capacity: 800 lbs.



Model No. MO068



MA614



PLASTIC UTILITY SERVICE CARTS

- Durable structural foam construction will not dent, rust or bend
 - Non-marking 4" casters
 - Capacity: 500 lbs. evenly distributed



Model		PROMO	
No.	Style	W" x D" x H"	PRICE
ML618	Lip Up	17 1/2 x 34 1/4 x 32	139.00
ML619	Lip Up	25 3/4 x 40 1/4 x 32	179.00
ML620	Flat Shelf	40 1/4 x 25 1/2 x 32	179.00

STOCK PICKING CARTS

- Pick and transport stock without the need for a separate ladder
- 14-gauge steel shelves with 1 1/2" lip, configured up
- Slip-resistant steps and positive locking engagement for safety
- Three shelves
- Capacity: 1200 lbs. evenly distributed







Model	Shelf Dim.	No. of	Dimensions	PROMO
No.	W" x D"	Steps	W" x D" x H"	PRICE
MD441	24 x 36	3 3	24 x 52 x 61	435.00
MB507	24 x 48		24 x 64 x 61	479.00
MD442	24 x 36	5	24 x 52 x 78	495.00
MB508	24 x 48	5	24 x 64 x 78	539.00

MB296

HEAVY-DUTY PLATFORM TRUCKS

- Wood deck features a 2" x 2" angle iron frame
- All-welded 11-gauge steel deck
- Platform dim.: 48" L x 24" W
- Removable 1 1/4" chrome handle can be placed at either end

PATTERNAL	K
DATE I ONA	Carron

MB296	1139	MILE	1. CALA
Model		Capacity	PROMO
No.	Deck	lbs.*	PRICE
8" MOLD-O	N RUBBER CASTE	RS	
MB296	Wood	2000	389.00
MB295	Steel	2000	329.00
8" NYLON C	ASTERS		
MB130	Wood	2500	399.00
MB131	Steel	2500	339.00
10" PNEUM	ATIC CASTERS		
MB256	Wood	1200	469.00
MB255	Steel	1200	399.00

^{*}Evenly distributed



HEAVY-DUTY SHELF TRUCKS


- All-welded
- 14-gauge steel shelves
- 1" diameter tubular steel handle
- ullet Shelves are 1 1/2" lip up configuration
 - 5" bolted-on non-marking casters, two rigid, two swivel
- Capacity: 1200 lbs. evenly distributed
 - Durable Kleton blue enamel finish

Model	No. of	Shelf Dim.	Overall Dim.	PROMO
No.	Shelves	W" x D"	W" x D" x H"	PRICE
MB445	2	18 x 30	18 x 33 x 36	199.00
MB447	2	24 x 36	24 x 39 x 36	219.00
MB449	2	24 x 48	24 x 51 x 36	239.00
MB456	3	18 x 30	18 x 33 x 36	224.00
MB459	3	24 x 36	24 x 39 x 36	249.00
MB461	3	24 x 48	24 x 51 x 36	269.00



RUBBER WHEEL HAND TRUCKS

- Constructed of 1" 16-gauge steel tube
- 7-gauge steel nose plate
- Overall width: 19 1/2"
 8" x 2" wheels
 - 8" x 2" wheelsCapacity: 600 lbs.
- Blue powder-coated finish







- HDPE-molded structural plastic
 Lightweight, chemical resistant, and resists damage from long-term exposure to weather conditions
 - Non-skid deck surface
 - Removable steel handle
 - Handle height: 39"
 - Deck height: 11"

- 44	,		
Model	Dimensions	Capacity	PROMO
No.	L" x W"	lbs.*	PRICE
8" MOLD-ON RI	JBBER CASTERS		
MN428	48 x 24	2000	399.00
MN429	60 x 30	2000	549.00
8" PNEUMATIC	CASTERS		
MN436	48 x 24	1000	399.00
MN437	60 x 30	1000	539.00

^{*}Evenly distributed





DRYWALL CARTS

- Ideal for transporting drywall, wood or metal sheets
 - 1 1/4" tubular rail handle and 11-gauge steel platform
- 8" casters, two rigid, two swivel
 - Overall dim.: 44" L x 24" W x 44" H
 - Durable Kleton blue enamel finish





Model		Capacity	PROMO
No.	Caster	lbs.*	PRICE
ML139	Mold-On Rubber	2000	399.00
MD214	Polyurethane	3500	409.00

^{*}Evenly distributed

SINGLE LEVEL RAILS HEAVY-DUTY PANEL MOVER CARTS

- All-welded truck ideal for transporting large sheets and long parts
- Constructed from 1 1/4" round tubing and an 11-gauge deck
- Uprights extend 33" above deck
- Deck is 12" off the floor
- 8" clear space between tubes
- Two rigid and two swivel 8" casters
- Durable Kleton blue enamel finish

MUETON

· Capacity is based on evenly distributed weight



Model	Dimensions	Caster	Cap.	PROMO
No.	W" x L" x H"	Type	lbs.	PRICE
ML549	30 x 48 x 45	8" Mold-on Rubber	2000	509.00
ML550	30 x 48 x 45	8" Polyurethane	2500	569.00
ML551	30 x 60 x 45	8" Mold-on Rubber	2000	529.00
ML552	30 x 60 x 45	8" Polyurethane	2500	669.00

PORTABLE WIRE REEL CADDY

- · Mobile storage for wire spools, reels, and cables
- · Ideal for electricians, contractors and builders
 - · Ready to use, all-welded steel construction
 - 4" wide tool tray included
 - · Capacity: 400 lbs.
 - Overall Width: 24-1/2"
 - Overall Height: 49"
 - Overall Depth: 23"
 - - Weight: 52 lbs.

PROMO PRICE

Model No. MO215

HEAVY-DUTY PANEL MOVER TRUCKS

- Ideal for transporting of large sheets and long parts
- · All-welded construction made from a 1 1/4" round tubing and 11-gauge deck
- · Uprights extend 21" and 33" above deck
- Two swivel and two rigid 8" casters
- · Capacity: 2000 lbs. evenly distributed

No.

ML360

ML362



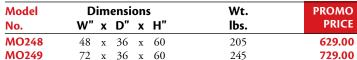
30 x 48 x 45

30 x 60 x 45

MOBILE PIPE & BAR RACKS

- All-welded steel construction, ready to use
- · 3 double sided storage levels with 7" high uprights to secure load
- Useable space per side 6"-11"-15" (top-middle-bottom)
- Durable Kleton blue enamel finish
- · Capacity: 3000 lbs. evenly distributed
- Wheel Material: Polyurethane







VERTICAL BAR RACK

- All-welded steel construction
- Vertically stores bars up to 10' long
 - Four 24" deep dividers
 - Overall dim.: 48" W x 24" D x 60" H

 - · Capacity: 3000 lbs.

539.00

565.00

MO248

• Durable Kleton blue enamel finish

PROMO PRICE

Model No.





ALL-IN-ONE DRUM TRUCKS

- All-welded, 1 1/4" round tubular steel frame
- Can be used to transport and dispense drums
- Easy-to-use belt-system and hook keeps drums securely on the truck
- Easy to load and unload on skids
- Handles plastic steel or fibre drums
- Loop handle models provides added leverage while dual handle models provide side body comfort
- Four wheel design for added support and easy manoeuvrability
- 10" Mold-On rubber wheel
- · Durable Kleton blue enamel finish
- · Capacity: 1200 lbs.

Drum not included





LOW PROFILE DRUM TRUCK

 All-welded steel construction with 8" x 2" rubber wheels and 4" non-marking rubber swivel casters for smooth movement and easy manoeuvrability

- Ideal for moving full, open top
- 45 imp. gal./55-US gal. drums without spilling contents

• With a low-level frame, only 1" from the ground, this truck allows for easy loading of drums

- Hinged handle moves forward and backward for easy pushing or pulling
- Overall dim.: 30" W x 24" D x 46" H
- Quality powder coat finish
- Capacity: 1000 lbs.

Model No. DC500





STEEL DRUM DOLLIES

• Welded 3/16" thick x 4", frames are built to withstand constant use

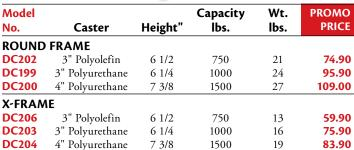
• 24" inside diameter handles 45 imp. gal./55 US gal. drums

· Comes with four swivel casters

• Quality powder-coat finish







DC206

HEAVY-DUTY HYDRAULIC PALLET TRUCKS

 Heavy-duty polyurethane tread bonded to cast iron core and rollers provide superior performance

• 6 1/4" (158.75 mm) wide forks

Lowered pallet truck height: 2 7/8"
Raised pallet truck height: 7 3/4"

Colour: High visibility orange

• 2-year limited warranty

• Capacity: 5500 lbs.



Model	Overall F	ork Dim.	
No.	Width"	Length"	
MJ484	20 1/2	36	
MJ485	20 1/2	42	
MJ486	20 1/2	48	
MJ487	27	36	
MJ488	27	42	
MJ489	27	48	
ML372*	27	48	

^{*}All nylon core steering wheels and rollers

PROMO PRICE

PROMO PRICE

LOW PROFILE HYDRAULIC PALLET TRUCK

• 1 1/2" exit ramp facilitates exit of pallets

• 6" (152 mm) wide forks

• Fork dim.: 48" L x 27" W

• Raised height: 5 1/2"

• Lowered height: 2"

· Capacity: 5500 lbs.

· 2-year limited warranty







DRUM ROCKERS

- No lifting, straining, or danger of drum tipping backwards
- Removable handle
- Safe method for moving, draining and storing
- Two 3" swivel casters and wheels
- Drum capacity: 55 US gallons



Model		PROMO
No.	Description	PRICE
DC443	Knocked-Down Steel	74.90
DC442	All-Welded Steel	99.90
DC442	All-Weided Steel	99



BUNG NUT WRENCHES

- Fits almost any metal or plastic, male or female bung nuts or plugs
- Offset handle
- Overall length: 13"



Drum not included



DA637

Model		PROMO
No.	Description	PRICE
DA638	Annealed Ductile Iron	39.95
DA637	Non-Sparking Manganese Bronze Alloy	59.95

HIGH WORK MAINTENANCE PLATFORMS

- Convert any forklift truck to a work platform
- All-welded design with a 14-gauge non-skid steel platform
- 72" safety mesh back screen protects user from lift mechanism
- Capacity: 1000 lbs.
- Durable Kleton blue enamel finish

Meets or exceeds safety standard ASME B56.1 when a safety harness and lanyard are worn!





Control of the Contro						
Model No.	Dimens W" x		Wt. lbs.	PROMO PRICE		
MD444	36 x	36	230	699.00		
MH800	48 x	48	300	1099.00		
MD338		6" (Caster Kit	139.00		

SCISSOR LIFT TABLES

- Heavy-duty construction with captured scissor rollers for maximum stability
- Superior hydraulic systems feature an integrated pump-cylinder for maximum reliability
- Ergonomic push handle with convenient lowering control
- Quality powder-coated finish provides exceptional durability and corrosion resistance
- MJ518, MJ519 and MJ521 include collapsible handle

Dietform Height

59 1/8

• Platform height dimensions include the wheels

17 1/2



11----

40





1449.00

1545

Moaei	Platform	i Height	Platfor	m DIM.	Handle	Pedai Strokes	Load Cap.	PROMO
No.	Lowered"	Raised"	Width"	Length"	Height"	To Max.	lbs.	PRICE
MJ518	8 5/8	29	17 3/4	27 1/2	37 3/8	28	330	499.00
MJ519	11 1/4	34 5/8	19 3/4	32	39	27	660	589.00
MJ520*	14	51 1/4	19 3/4	35 3/4	38 3/8	53	770	729.00
MJ521	11 1/4	34 5/8	19 3/4	32	39	27	1100	619.00
MJ522	11 1/4	36	31 7/8	63	39	55	1100	999.00
MJ523	16 1/2	35 3/8	20 1/8	39 3/8	39 3/8	45	1650	749.00
MJ524	15	39	20 1/8	40	38 5/8	82	2200	819.00
MJ525	11 3/4	53 1/2	29 1/2	80 1/8	39 3/8	200	2200	1649.00

48

DI-46----- Di-

MJ526*

AA - J - L



^{*}Double scissors

POLYETHYLENE DUMP TRUCKS

- Ideal for transporting and dumping waste, scrap and other bulk materials
- Polyethylene body is mounted on an all-welded steel chassis
- Includes small swivel caster(s) at the front and large fixed wheels at the rear





Model		Capac	ity	PROMO
No.	Durability	cu.yds.	lbs.	PRICE
MN980	Light Duty	5/8	500	349.00
MN981	Standard Duty	5/8	850	499.00
MN982	Standard Duty	1.1	1250	669.00
MN983	Heavy Duty	1.1	2000	819.00

SECURITY SHELF TRUCKS



- Rugged all-welded steel construction, ready to use
- Frame constructed from 1 1/2" angle iron and 2" x 2" wire mesh, 14-gauge steel shelves, 1 1/2" lip up
- Includes: Two rigid and two swivel 5" non marking bolted-on casters and hasp for padlock
 - Inside wall height: 55"
 - Handle height: 42"
 - Capacity: 1200 lbs. evenly distributed

Model	E	Bas	е	Clearance	PROMO
No.	W"	X	L"	Between Shelves"	PRICE
2 SHELVES					
ML239	24	x	48	25	764.00
ML240	24	x	60	25	894.00
ML241	30	x	48	25	867.00
ML242	30	x	60	25	964.00
3 SHELVES					
ML251	24	x	48	16	819.00
ML252	24	x	60	16	939.00
ML253	30	x	48	16	959.00
ML254	30	x	60	16	999.00

POLY BOX TRUCKS

- Seamless durable 100% polyethylene bins
- · Leakproof and easy to clean
- 3" polyolefin casters
- Capacity is based on evenly distributed weight

PLYWOOD BASE

• Bins are mounted on a 3/4" treated plywood undercarriage

STEEL CHASSIS

 Bins are mounted on an all-welded steel chassis with a durable Kleton blue enamel finish



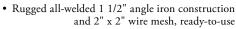
MB672



Model			Capa	city	PROMO
No.	Base	Wall	cu.ft.	lbs.	PRICE
MN984	Plywood	Tapered	9	500	209.00
MN986	Plywood	Tapered	12	500	249.00
MN988	Plywood	Tapered	16	500	319.00
MN985	Steel Chassis	Tapered	9	800	269.00
MN987	Steel Chassis	Tapered	12	800	319.00
MN989	Steel Chassis	Tapered	16	800	449.00

BOX TRUCKS

MN985




 Contain and transport small bulk parts or materials in your plant or warehouse

- 5" bolted-on non-marking rubber casters, two rigid, two swivel
 - Handle height: 30"
 - Inside wall height: 24"
 - Capacity: 1200 lbs. evenly distributed
 - Durable Kleton blue enamel finish

		(enamel finish
Model	Base Dim.	O.A. Dimensions	PROMO
No.	L" x W"	L" x W" x H"	PRICE
MB672	36 x 24	39 x 24 x 31 1/2	399.00
ML186	48 x 24	51 x 24 x 31 1/2	459.00
ML188	48 x 30	51 x 30 x 31 1/2	499.00
MB680	60 x 30	63 x 30 x 31 1/2	549.00
MI 189	72. x 30	75 x 30 x 31 1/2	629.00

KNOCKED-DOWN SELF-DUMPING HOPPERS

- Economical alternative to all-welded self-dumping hoppers
- Ships knocked down in a well packaged wood crate
- Simply bolt together panels, gears and latch to the fully assembled base
- Fork lift-operated self-dumping hopper
- Gauge: 12 ga.
- Material: Galvanized Steel
- Colour: Silver
- Base Thickness: 3/16" Ga.
- Load Capacity: 2000 lbs.
- Caster set includes: 4 Galvanized steel mounting brackets,
 4-4" Phenolic swivel casters, and mounting hardware



Model	Capacity	Wt.	PROMO
No.	cu. yd.	lbs.	PRICE
MO130	5/8	182	699.00
MO131	1	227	799.00
MO132	1 1/2	290	979.00
CASTER	SFT		

CASTER SET
MO247

MODIFIED TOM